# Lecture 30

# Limits equaling $\infty$

Warning 30.0.1. We will be using the symbol  $\infty$  a lot. This symbol stands for "infinity." I want you to know that the way we use  $\infty$  in calculus class can be detrimental to understanding the other uses of infinity in mathematics.

There are "infinitely many" integers; this notion of infinity answers the question "how many?". The "how many" notion is subtly, but definitely, different from the notion of  $\infty$  that we'll use in calculus, which is more dynamical—our notion answers the question "are our numbers eventually getting bigger and bigger?"

## **30.1** Infinity, in our class

#### **30.1.1** Where are $\infty$ and $-\infty$ ?

This is controversial among some calculus instructors; but in my class, we will somtimes treat  $\infty$  and  $-\infty$  as though they are "numbers." In fact, you should imagine that I've added two ends to the number line:



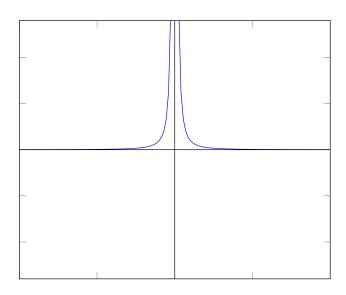
So for example, between 0 and  $\infty$  lies *every* positive real number. Between  $-\infty$  and 0 lies every negative real number.  $\infty$  is larger than any number;  $-\infty$  is lesser than any number.

**Remark 30.1.1.** This should give you some idea for what it means to *approach* infinity. It means that, for any point T on the real line, you eventually surpass and stay larger than T. Likewise, for you to approach  $-\infty$  means that, for any number T on the real line, you eventually become more negative than, and stay more negative than, T.

#### **30.2** Limits equaling infinity

We'll talk about limits equaling  $\infty$  via examples.

**Example 30.2.1.** Consider the function  $f(x) = 1/x^2$ . Here's a graph of it:



As you know,  $f(x) = 1/x^2$  is *not* defined at x = 0. However, does f seem to "want" to do something as x approaches zero?

As you see from the graph, f is "spiking" at x = 0, and becoming larger and larger. In fact, if there's a height H that you want to surpass, all you have to do is make sure that x is small enough. For every small-enough x, we know f(x) will be larger than H.

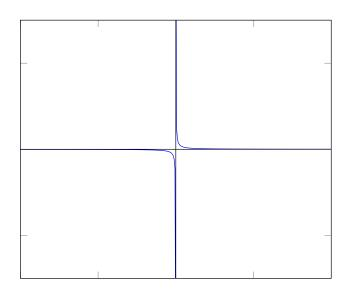
Thus, we say:

$$\lim_{x \to 0} f(x) = \infty$$

This is our first use of  $\infty$  in calculus class!

32

**Example 30.2.2.** We can talk about left and right limits equaling  $\infty$ , too. Consider the function f(x) = 1/x. Here's a graph of it:



As you can see, as we approach the origin from the right, the graph of f is spiking upward again. We can talk about this righthand limit:

$$\lim_{x \to 0^+} f(x) = \infty.$$

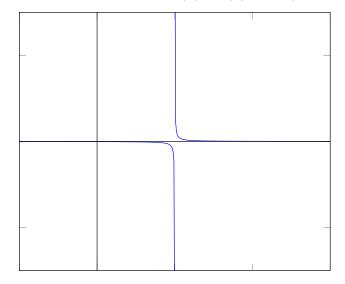
However, as we approach x = 0 from the left, the graph of f is spiking *downward*, and f is approaching  $-\infty$ . Thus, we say:

$$\lim_{x \to 0^-} f(x) = -\infty.$$

Note that the lefthand limit and the righthand limit do *not* agree. Just like limits for real numbers (and not  $\pm \infty$ ), because the two one-sided limits do not agree, we can say:

$$\lim_{x \to 0} f(x) \text{ does not exist.}$$

**Example 30.2.3.** Consider the function f(x) = 1/(x - 0.2). Here's a graph of it:



As you can see, as we approach 0.2 from the *right*, the graph of f is spiking upward again. So

$$\lim_{x \to 0.2^+} f(x) = \infty$$

However, as we approach x = 0.2 from the left, the graph of f is spiking *downward*, and f is approaching  $-\infty$ . Thus, we say:

$$\lim_{x \to 0.2^{-}} f(x) = -\infty.$$

Note that the lefthand limit and the righthand limit do *not* agree. Just like limits for real numbers (and not  $\pm \infty$ ), because the two one-sided limits do not agree, we can say:

 $\lim_{x \to 0.2} f(x) \text{ does not exist.}$ 

There is nothing special about 0.2. In fact, for any real number C, we have that

$$\lim_{x \to C^+} \frac{1}{x - C} = \infty, \qquad \lim_{x \to C^-} \frac{1}{x - C} = -\infty, \qquad \lim_{x \to C} \frac{1}{x - C} \text{ does not exist.}$$

## **30.3** Arithmetic with $\infty$ and $-\infty$

Of course, you should be able to add/subtract/multiply/divide numbers. Here are the basic rules you need to remember; they are what you would have guessed. (Below, remember that  $\infty$  and  $-\infty$  are *NOT* real numbers.)

• Addition and multiplication are still commutative.

Here are the rules involving addition and subtraction:

- If x is a real number,  $x + \infty = \infty$  and  $x + (-\infty) = (-\infty)$ .<sup>1</sup>
- $\infty + \infty = \infty$  and  $(-\infty) + (-\infty) = (-\infty)$ .

When taking products and quotients, we must never involve zero with  $\pm \infty$ :

- If x is a *positive* real number,  $x \times \infty = \infty$  and  $x \times (-\infty) = (-\infty)$ .
- If x is a *negative* real number,  $x \times \infty = -\infty$  and  $x \times (-\infty) = \infty$ .
- If x is a *positive* real number,  $\infty/x = \infty$  and  $(-\infty)/x = (-\infty)$ .
- If x is a *negative* real number,  $\infty/x = -\infty$  and  $(-\infty)/x = \infty$ .
- If x is a real number with  $x \neq 0$ , then  $x/\infty = 0$  and  $x/(-\infty) = 0$ .
- $\infty \times \infty = \infty$  and  $\infty \times (-\infty) = (-\infty)$  and  $(-\infty) \times (-\infty) = \infty$ .

**Undefined expressions:** Finally, just as you cannot divide a real number by zero, there are certain operations that are undefined when involving  $\pm \infty$ :

- $\infty$   $\infty$  and  $-\infty + \infty$  are undefined.
- $\infty/\infty$  and  $-\infty/\infty$  and  $\infty/(-\infty)$  and  $(-\infty)/(-\infty)$  are all undefined.
- $0 \times \infty$  and  $0 \times (-\infty)$  are undefined.
- $0/\infty$  and  $0/(-\infty)$  and  $\infty/0$  and  $(-\infty)/0$  are undefined.

### 30.4 Limit rules, revisited (this time with $\infty$ )

Once you know how to add/multiply/divide/subtract with  $\infty$ , and once you know the basic limits, you can begin to compute limits of more complicated functions.

Here are the basic limit laws for infinity; they are like the old ones, just with more caveats about being careful:

<sup>&</sup>lt;sup>1</sup>In particular,  $\infty - x = \infty$  and  $(-\infty) - x = (-\infty)$ .

1. (New: Limits of 1/(x - C)). For any real number C, we have that

$$\lim_{x \to C^-} \frac{1}{x - C} = -\infty, \quad \text{and} \quad \lim_{x \to C^+} \frac{1}{x - C} = \infty$$

(Make sure to take a look at Example 30.2.3 if you haven't yet.)

2. (Scaling law). When the righthand side is defined, for any real number m, we have

$$\lim_{x \to a} mf(x) = m \lim_{x \to a} f(x).$$

New point of caution: The righthand side is undefined if m = 0 and if  $\lim_{x\to a} f(x) = \pm \infty$ .

3. (Puncture law). If f(x) = g(x) away from a, then

$$\lim_{x \to a} f(x) = \lim_{x \to a} g(x).$$

4. (Product law) We have that

$$\lim_{x \to a} (f(x) \cdot g(x)) = \lim_{x \to a} f(x) \cdot \lim_{x \to a} g(x).$$

New point of caution: Importantly, the righthand side is not defined when multiplication is not defined—for example,  $0 \cdot \infty$  is undefined for us. When the righthand side is undefined, you have to *try something different* from the product rule to determine the limit.

5. (Quotient law) We have that

$$\lim_{x \to a} \left(\frac{f(x)}{g(x)}\right) = \frac{\lim_{x \to a} f(x)}{\lim_{x \to a} g(x)}$$

New point of caution: Importantly, the righthand side is not defined when division is not defined—for example,  $0/\infty$  is undefined. When the righthand side is undefined, you have to *try something different* from the quotient rule to determine the limit.

**Remark 30.4.1. Limit laws also work for one-sided limits!** This is a good thing. For example,

$$\lim_{x \to a^+} (f(x) \cdot g(x)) = \lim_{x \to a^+} f(x) \cdot \lim_{x \to a^+} g(x).$$

36

Example 30.4.2 (This is an example you should memorize the result of). Let's try to establish that

$$\lim_{x \to 0} \frac{1}{x^2} = 0.$$

It suffices to compute both one-sided limits, and to show that they are the same. Here's one:

$$\lim_{x \to 0^+} \frac{1}{x^2} = \lim_{x \to 0^+} \left(\frac{1}{x} \cdot \frac{1}{x}\right)$$
(30.4.1)

$$= \lim_{x \to 0^+} \frac{1}{x} \cdot \lim_{x \to 0^+} \frac{1}{x}$$
(30.4.2)

$$= \infty \cdot \infty \tag{30.4.3}$$

$$=\infty.$$
 (30.4.4)

The first line is just algebra. The next line is using the product rule for one-sided limits. Then we are using the fact that we know already the one-sided limits for 1/x. The last line follows from our rules about arithmetic with  $\infty$ .

And here's the other one-sided limit:

$$\lim_{x \to 0^{-}} \frac{1}{x^2} = \lim_{x \to 0^{-}} \left(\frac{1}{x} \cdot \frac{1}{x}\right)$$
(30.4.5)

$$=\lim_{x \to 0^{-}} \frac{1}{x} \cdot \lim_{x \to 0^{-}} \frac{1}{x}$$
(30.4.6)

$$= (-\infty) \cdot (-\infty) \tag{30.4.7}$$

$$=\infty.$$
 (30.4.8)

In sum, we see that both one-sided limits agree, so  $1/x^2$  has a limit at 0. We can conclude:

$$\lim_{x \to 0} \frac{1}{x^2} = \infty.$$

Example 30.4.3. Let's compute

$$\lim_{x \to 0^+} \frac{1+x}{4x^2}.$$

The fastest approach is to use the product law:

$$\lim_{x \to 0^+} \frac{1+x}{4x^2} = \lim_{x \to 0^+} \frac{1+x}{1} \cdot \lim_{x \to 0^+} \frac{1}{4x^2}$$
(30.4.9)

$$= 1 \cdot \lim_{x \to 0^+} \frac{1}{4x^2} \tag{30.4.10}$$

$$= 1 \cdot \frac{1}{4} \lim_{x \to 0^+} \frac{1}{x^2}$$
(30.4.11)

$$= \frac{1}{4} \lim_{x \to 0^+} \frac{1}{x^2}$$
(30.4.12)

$$=\frac{1}{4}\infty\tag{30.4.13}$$

$$=\infty.$$
 (30.4.14)

The first line is the product law. (30.4.11) is computing the limit of  $\frac{1+x}{1}$ . (This is something you already knew how to do.) (30.4.12) is the scaling law. The next line is algebra. (30.4.13) follows from our knowledge of the limit of  $1/x^2$  at 0. The last line is arithmetic using  $\infty$ .

Here is a different, very tedious approach:

$$\lim_{x \to 0^+} \frac{1+x}{4x^2} = \lim_{x \to 0^+} \left(\frac{1}{4x^2} + \frac{x}{4x^2}\right)$$
(30.4.15)

$$= \lim_{x \to 0^+} \frac{1}{4x^2} + \lim_{x \to 0^+} \frac{x}{4x^2}$$
(30.4.16)

$$=4\lim_{x\to 0^+}\frac{1}{x^2} + \lim_{x\to 0^+}\frac{x}{4x^2}$$
(30.4.17)

$$= 4 \cdot \infty + \lim_{x \to 0^+} \frac{x}{4x^2}$$
(30.4.18)

$$= \infty + \lim_{x \to 0^+} \frac{x}{4x^2}$$
(30.4.19)

$$= \infty + \lim_{x \to 0^+} \frac{1}{4x}$$
(30.4.20)

$$= \infty + \frac{1}{4} \lim_{x \to 0^+} \frac{1}{x}$$
(30.4.21)

$$= \infty + \frac{1}{4} \cdot \infty \tag{30.4.22}$$

$$= \infty + \infty \tag{30.4.23}$$

$$=\infty.$$
 (30.4.24)

The first line is algebra, and the next line is the addition rule. Note that we don't

know whether the sum will be well-defined<sup>2</sup> at this stage, but we proceed crossing our fingers. Then I kept simplifying the lefthand term in the summation, knowing that  $\lim 1/x^2 = \infty$  and using the scaling law. Line (30.4.20) follows from the puncture law. Then I use the scaling law, and then my knowledge of  $\lim_{x\to 0^+} \frac{1}{x}$ . The last few lines are following the arithmetic of  $\infty$ .

Example 30.4.4. Let's compute

$$\lim_{x \to 3^+} \frac{5x}{x-3}$$

We have the following string of equalities:

$$\lim_{x \to 3^+} \frac{5x}{x-3} = \lim_{x \to 3^+} 5x \cdot \lim_{x \to 3^+} \frac{1}{x-3}$$
(30.4.25)

$$= 15 \cdot \lim_{x \to 3^+} \frac{1}{x - 3} \tag{30.4.26}$$

$$= 15 \cdot \infty \tag{30.4.27}$$

$$=\infty \tag{30.4.28}$$

The first equality is the product law for limits—note that we did not know<sup>3</sup> that we are allows to use it until the second-to-last line, but we tried computing it anyway (and got lucky that it worked!). (30.4.26) is evaluating the limit for 5x, which we knew how to do already. (30.4.27) is using our knew limit law for functions of the form 1/(x-C). Note that *C* is also where we're taking the limit—this is an important part of the law.

The last equality is using the arithmetic rules for  $\infty$ .

Example 30.4.5. Let's compute

$$\lim_{x \to 3^-} \frac{5x}{x-3}$$

<sup>&</sup>lt;sup>2</sup>For example, if at the end we find a sum of the form  $\infty - \infty$ , we are at a loss—this expression is not defined.

<sup>&</sup>lt;sup>3</sup>We did not know we could use it because we did not know whether the product  $\lim_{x\to 3} 5x \cdot \lim_{x\to 3^+} \frac{1}{x-3}$  would yield something non-sensical like  $0 \cdot \infty$  upon simplification. When the product *is* sensible, we can safely rely on the product law.

We have the following string of equalities:

$$\lim_{x \to 3^{-}} \frac{5x}{x-3} = \lim_{x \to 3^{-}} 5x \cdot \lim_{x \to 3^{-}} \frac{1}{x-3}$$
(30.4.29)

$$= 15 \cdot \lim_{x \to 3^{-}} \frac{1}{x - 3} \tag{30.4.30}$$

$$= 15 \cdot -\infty \tag{30.4.31}$$

$$= -\infty \tag{30.4.32}$$

The first equality is the product law for limits—note that we did not know<sup>4</sup> that we are allows to use it until the second-to-last line, but we tried computing it anyway (and got lucky that it worked!). (30.4.30) is evaluating the limit for 5x, which we knew how to do already. (30.4.31) is using our knew limit law for functions of the form 1/(x-C). Note that *C* is also where we're taking the limit—this is an important part of the law.

The last equality is using the arithmetic rules for  $\infty$ .

Exercise 30.4.6. Compute—using the limit laws above—the one-sided limits

$$\lim_{x \to 3^-} \frac{\ln x}{x-3} \quad \text{and} \quad \lim_{x \to 3^+} \frac{\ln x}{x-3}$$

Does  $\lim_{x\to 3} \frac{\ln x}{x-3}$ . exist?

Exercise 30.4.7. Compute

$$\lim_{x \to 0^+} \frac{1}{e^x - 1} \quad \text{and} \quad \lim_{x \to 0^-} \frac{1}{e^x - 1}$$

Try to think this through without using the limit laws above—they won't help. Does  $\lim_{x\to 0} \frac{1}{e^x-1}$  exist?

I want to very carefully walk through this last exercise. How would we compute

$$\lim_{x \to 0^+} \frac{1}{e^x - 1}?$$

Clearly the denominator is causing us trouble. The quotient law doesn't apply because the limit of the denominator is 0.

<sup>&</sup>lt;sup>4</sup>We did not know we could use it because we did not know whether the product  $\lim_{x\to 3} 5x \cdot \lim_{x\to 3^-} \frac{1}{x-3}$  would yield something non-sensical like  $0 \cdot \infty$  upon simplification. When the product *is* sensible, we can safely rely on the product law.

#### 30.5. FOR NEXT TIME

However, let's think about what's happening to  $e^x - 1$  as x approaches 0 from the right. When x > 0, we know that  $e^x > e^0$ . In other words,  $e^x > 1$ .

Thus, as x approaches 0 from the right, the denominator remains *positive*, but shrinks to zero. (As x approaches 0 from the right,  $e^x$  shrinks in size, and  $e^x$  becomes closer and closer to 1 while remaining larger than 1. As a result,  $e^x - 1$  becomes closer and closer to 0 while remaining positive.)<sup>5</sup>

So  $\frac{1}{e^x-1}$ , as we shrink x to 0 from the right, is positive, and growing larger and larger (because we are dividing 1 by smaller and smaller numbers). This intuition suggests

$$\lim_{x \to 0^+} \frac{1}{e^x - 1} = \infty.$$

Likewise, as x approaches 0 from the left,  $e^x$  is less than 1, but is growing in size to 1. Thus  $e^x - 1$  is negative, but approaching 0. So we conclude

$$\lim_{x \to 0^+} \frac{1}{e^x - 1} = -\infty$$

We will see how to compute this more rigorously next time, when we also talk about limits  $at x = \pm \infty$ .

#### **30.5** For next time

I expect you to be able to compute limits similar to the following:

$$\lim_{x \to 0^+} \frac{1+x}{4x^2}$$

$$\lim_{x \to 3^+} \frac{5x}{x-3}$$

$$\lim_{x \to 0} \frac{1}{x^2}$$

$$\lim_{x \to C^-} \frac{1}{x-C} \quad \text{and} \quad \lim_{x \to C^+} \frac{1}{x-C} \quad \text{and} \quad \lim_{x \to C} \frac{1}{x-C}$$